

Product information sheet MILA

Item no. 519414

Benefits



- Slender body with a straight-lined spout
 For the easy filling of tall pots and vases
 Enlarged working radius thanks to the 360° swivel spout

Colours



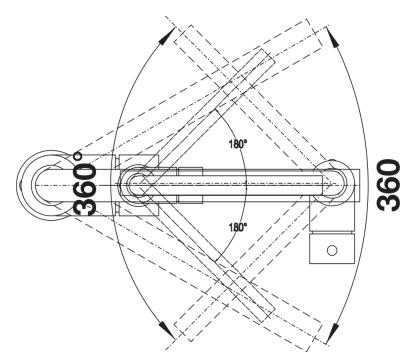
galvanic chrome

Available colours:

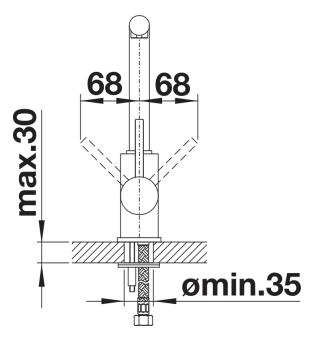
chrome

- 360° swivel spout for greater reach
- Ø 35 mm tap hole required
- With ceramic disk cartridge
- Patented jet regulator for markedly reduced scaling
- Flexible connector pipes, 500 mm long and 3/8" nut
- Stabilisation plate to increase the stability of the tap when fitted in stainless steel sinks

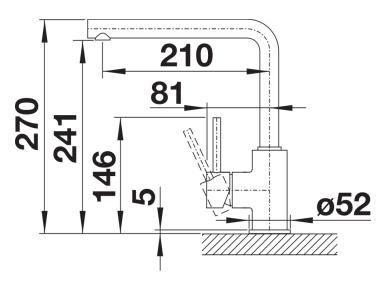
Details



Swivel range



Side view hand gear 2D



Side view